

May 2018

WHO'S WHO IN THE ZOO.
CYBERESPIONAGE OPERATION
TARGETS ANDROID USERS IN
THE MIDDLE EAST.

Contents

Technical Details	3
Version 1.0 - circa 2015	4
Version 2.0 (2016) - lightweight spyware	6
Version 3.0 (2016) - commercial fork	9
Version 4.0 (2017) - modern spyware	11
Infrastructure	20
rhubarb2[.]com	21
rhubarb3[.]com	21
5.61.27[.]157	23
5.61.27[.]154	24
Distribution	25
Telegram channels	25
Watering holes	27
Victims	33
Conclusions	34
Appendix - Indicators of compromise	35
Malware samples	35
C2 servers	36
Watering holes	36



ZooPark is a cyberespionage operation that has been focusing on Middle Eastern targets since at least June 2015. The threat actors behind ZooPark infect Android devices using several generations of malware we label from v1-v4, with v4 being the most recent version deployed in 2017.

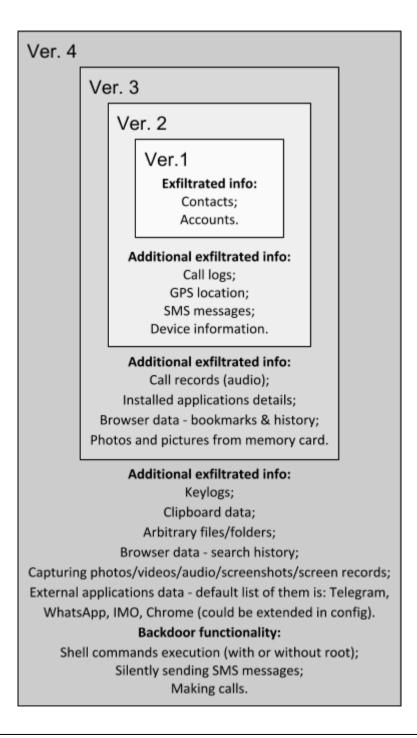
The preferred infection vector for ZooPark is waterhole attacks. We found several news websites that have been hacked by the attackers to redirect visitors to a downloading site that serves malicious APKs. Some of the themes observed in campaign include "Kurdistan referendum", "TelegramGroups" and "Alnaharegypt news", among others.

Target profile has evolved during the last years of campaign, focusing on victims in Egypt, Jordan, Morocco, Lebanon and Iran.



Technical Details

The malware used in ZooPark operations spans across multiple versions, with the attackers including new features in each iteration. The following chart summarizes the main features added in new generations:





In this section we will detail the main technical features of the malware used in this campaign.

Version 1.0 - circa 2015

The first version of the malware that we found (EC5A6F0E743F4B858ABA9DE96A33FB0C) is pretty simple. The certificate used has been valid since 2015:

```
Issuer: CN=Android Debug, O=Android, C=US

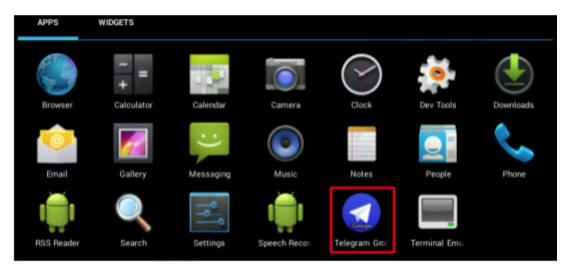
Validity: from = Sat Jun 20 09:01:47 MSK 2015

to = Mon Jun 12 09:01:47 MSK 2045

Subject: CN=Android Debug, O=Android, C=US
```

Malware certificate

It has only two functions – stealing contacts from the address book and accounts registered on the victim device. The malware mimics a Telegram application:



After being manually launched, it checks for an internet connection. If unavailable, it only shows a dialog with an alert in Farsi:

```
لطفا به اینترنت متصل شده و یکبار دیگر برنامه را اجرا کنید.
"Please connect to the internet and run the program again."
```

When the connection is stable, the malware sends a request to the C2 server, encoding the stolen data (contacts and accounts) in base64:



```
"hxxp://www.rhubarb2[.]com/telg/sv/sv[.]php" {'id': Base64Encode(id), 'data': Base64Encode(contacts)}
```

"hxxp://www.rhubarb2[.]com/get/index[.]php?id=" + Base64Encode("gogo") + "&user=" + Base64Encode("TelgramGp") + "&pass=" + Base64Encode("TelgramGp") + "&data=" + Base64Encode(accounts))

This is followed by the content of the website being displayed (not available at the moment):

"hxxp://www.rhubarb2[.]com/telg/index.php?set=show"

within the app. We found that the content is available in the new server used by the attackers (rhubarb3[.]com):



This is a list of Iranian Telegram channels. Any additional channel can be added to the form above.



Version 2.0 (2016) - lightweight spyware

We found that all samples of this version are signed by the same debug certificate:

Serial Number: 0x1

Issuer: C=US, O=Android, CN=Android Debug

Validity: from = Mon May 30 12:44:34 MSK 2016

SHA-1 Fingerprint: E2 7D 9A 46 81 AD 65 5A A1 5E E7 8A D7 53 51 90 E6 C1 CA FF

For this version, every sample contains a hardcoded configuration that contains its C2 address and variables for use in the request:

	6a388edbce88bb033 1ae875ceeb2f319	cb67abd070ae18839 0fc040cbe60e677	e2f62b5acf3795a62e9 d54e1301c4e7b
Baseurl	"http://www.rhubarb3.com/"	"http://www.rhubarb3.com/"	"http://www.rhubarb3.com/"
FunctionCode	"none"	"none"	"none"
UserLocation	nn	m	пп
TypeFile	"(ALLINONE)"	"(Referendum)"	"(Postrall-SSS)"
KeyKey	"dafak"	"dafak"	"dafak"

In the table above, the TypeFile variable is the application that the malware mimics.

This new version is similar to the previous. The main difference is the inclusion of new spying features such as exfiltrate GPS location, SMS messages, call logs and some extra general information.

```
String.valueOf(String.valueOf(String.valueOf(String.valueOf(String.valueOf(String.valueOf(String.valueOf(String.valueOf(String.valueOf(String.valueOf(String.valueOf(String.valueOf(String.valueOf(String.valueOf(String.valueOf(String.valueOf(String.valueOf("") + "DeviceId(IMEI) - " + this.TypeFile + " $" + ((TelephonyManager)v2).getDeviceId() + "$") + "DeviceSoftwareVersion$" + ((TelephonyManager)v2).getLinelNumber() + "$") + "NetworkCountryIso$" + ((TelephonyManager)v2).getLinelNumber() + "$") + "NetworkCountryIso$" + ((TelephonyManager)v2).getNetworkCountryIso() + "$") + "NetworkOperator$" + ((TelephonyManager)v2).getNetworkOperatorName$" + ((TelephonyManager)v2).getNetworkOperatorName() + "$") + "NetworkOperatorName$" + ((TelephonyManager)v2).getNetworkOperatorName() + "$") + "PhoneType$" + ((TelephonyManager)v2).getNetworkType() + "$") + "PhoneType$" + ((TelephonyManager)v2).getSimCountryIso$" + ((TelephonyManager)v2).getSimCountr
```



Additionally, there is a strange feature called "pic".

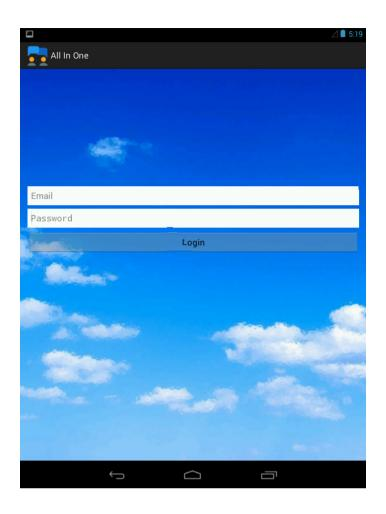
```
if(type == "pic") {
        RandomAccessFile v5 = new RandomAccessFile(Environment.getExternalStoragePublicDirectory(
                 Environment.DIRECTORY_PICTURES) + "/zoo.zoo", "r");
             byte[] v1 = new byte[((int)v5.length())];
            v5.read(v1);
             v3 = Base64.encodeToString(v1, 0);
            File v6 = new File (Environment.getExternalStoragePublicDirectory(Environment.DIRECTORY_PICTURES) + "/zoo.zoo");
             v5.close();
            if((v6.exists()) {
                 return;
            else if(v6.exists()) {
                 v6.delete();
        }
        catch(IOException v4_1) {
            return;
    catch(FileNotFoundException v4) {
}
HashMap v2 = new HashMap();
v2.put("id", id);
v2.put("mes", v3);
v2.put("typ", type);
new AsyncHttpPost(this, v2).execute(new String[]{String.valueOf(this.Baseurl) + "save.php?key="
         + this.KeyKey});
```

Pic feature

This reads the content of the file "zoo.zoo" (located on the memory card, in the picture/photo path), encodes it with Base64 and sends it to the server, removing the original file. This file is a photo silently captured by the frontal camera, and we believe it was probably created by some unknown malware component.

One of the samples (6A388EDBCE88BB0331AE875CEEB2F319) mimics the All-in-One messenger application. After launch, it only presents a credential form if the date on the device is prior to 2017.01.01 (hardcoded). Otherwise, it just executes System.exit().





Phishing form 6A388EDBCE88BB0331AE875CEEB2F319

Obviously, after clicking the 'Login' button, credentials will be sent to the C2 server, in a similar request to that used in version 1.0:

V1:

hxxp://www.rhubarb2[.]com/get/index[.]php?id=" + Base64Encode("gogo") + "&user=" + Base64Encode("TelgramGp") + "&pass=" + Base64Encode("TelgramGp") + "&data=" + Base64Encode(accounts))

V2:

hxxp://www.rhubarb3[.]com/get/index[.]php?id=" + Base64Encode("gogo") + "&user=" + Base64Encode(**entered_email**) + "&pass=" + Base64Encode(**entered_password**) + "&data=" + Base64Encode("[AllInOne]" + **accounts**)

This seems to confirm that the C2 servers used by both versions have a very similar backend.



Version 3.0 (2016) - commercial fork

This version of the malware is especially interesting due to the notable similarities to the commercial spyware product <u>Spymaster Pro</u>. There are several code similarities, with the main difference being that ZooPark uses its own command and control server:

```
private void doImageFileUpload(String path) {
    DataInputStream v0;
    DataOutputStream v13;
    ByteArrayInputStream v16;
    HttpURLConnection v11 = null;
    String v15 = path;
    String v21 = "\r\n";
    String v26 = "--";
    String v6 = "****";
    int v22 = 1048576;
    String v28 = "http://www.spymasterpro.com/spyMobile/upload.php";
    Bitmap v3 = null;
```

Spymaster Pro code fragment

```
private void doImageFileUpload(String path, String imei) {
    DataInputStream v0;
   int v7;
   byte[] v4;
    int v5;
    DataOutputStream v10;
   URLConnection ▼8;
    FileInputStream v14;
    int v20;
    String v3;
   String v23;
    String v19;
    String v13 = path;
       v19 = "\r";
       v23 = "--";
        v3 = "****";
        v20 = 1048576;
        String v25 = MainActivity. Server Domain + "/spyMobile/upload.php?imei=" + imei;
```

ZooPark code fragment

From the screenshots above, Spymaster Pro uses hxxp://www.spymasterpro[.]com/spyMobile/upload[.]php and ZooPark hxxp://*own C2 server*/ + /spyMobile/upload.php.

In order to get its C2 address, ZooPark v3 sends a request to an intermediate server to download a file that looks like a normal picture (androidupdaters[.]com/img.jpg):



The file looks like a typical JPG but appends an IP address that will be used for the C2.

There are some details that seem to demonstrate that ZooPark developers did not fully understand the Spymaster Pro code they were reusing. In the case of the SmsReceiver function, we can see how in both implementations they use the "PASSWORD" variable:

```
public class SmsReceiver extends BroadcastReceiver {
                                                                                                  public class SmsReceiver extends BroadcastReceiver {
         public static final String ADDRESS = "address";
                                                                                                        public static final String ADDRESS = "address";
         public static final String BODY = "body";
public static final String DATE = "date";
                                                                                                        public static final String BODY = "body":
                                                                                                        public static final String DATE = "date"
         public static final int MESSAGE IS NOT READ = 0;
                                                                                                        public static final int MESSAGE IS NOT READ = 0;
         public static final int MESSAGE_IS_NOT_SEEN = 0;
                                                                                                       public static final int MESSAGE_IS_NOT_SEEN = 0;
         public static final int MESSAGE_IS_READ = 1;
public static final int MESSAGE_IS_SEEN = 1;
                                                                                                       public static final int MESSAGE_IS_READ = 1;
public static final int MESSAGE_IS_SEEN = 1;
         public static final int MESSAGE_TYPE_INBOX =
                                                                                                       public static final int MESSAGE_TYPE_INBOX
                                                                                              10
                                                                                                       public static final int MESSAGE TYPE SENT = 2:
10
         public static final int MESSAGE TYPE SENT = 2:
                                                                                                       public static final int MESSAGE_IYPE_SENT = 2
public static final byte[] PASSWORD = null;
public static final String PERSON = "person";
public static final String READ = "read";
public static final String SEEN = "seen";
         public static final byte[] PASSWORD = null;
         public static final String PERSON = "person";
public static final String READ = "read";
public static final String SEEN = "read";
public static final String SEEN = "seen";
public static final String SMS_EXTRA_NAME = "pdus";
12
                                                                                              12
14
                                                                                              14
15
                                                                                                        public static final String SMS_EXTRA_NAME = "pdus";
                                                                                              15
16
17
         public static final String SMS_URI = "content://sms";
public static final String STATUS = "status";
                                                                                                       public static final String SMS_URI = "content
public static final String STATUS = "status";
                                                                                                                                                          "content://sms";
                                                                                              17
         public static final String TYPE = "type";
                                                                                                        public static final String TYPE = "type";
19
                                                                                              19
20
                                                                                              20
               SmsReceiver.PASSWORD = new byte[]{32, 50, 52, 71,
21
                                                                                              21
                                                                                                             SmsReceiver.PASSWORD = new byte[]{32, 50, 52, 71,
    -124, 51, 88};
                                                                                                  -124, 51, 88};
22
                                                                                              22
23
                                                                                              23
24
         public SmsReceiver() {
                                                                                                        public SmsReceiver() {
               super();
25
                                                                                              25
                                                                                                             super();
26
                                                                                              26
27
                                                                                              27
28
         public void onReceive(Context context, Intent intent) ¬
                                                                                                        public void onReceive(Context context, Intent intent) ¬
                                                                                              28
29
                                                                                              29
               Bundle v3 = intent.getExtras();
30
31
               String_v5 = "
                                                                                                                   Bundle v5 = intent.getExtras();
               if(v3 != null) {
   Object v7 = v3.get("pdus");
                                                                                              31
                                                                                                                   String v7 = '
32
                                                                                                                           == null) {
                                                                                                                  if(v5
33
                    ContentResolver v2 = context.getContentResolve
                                                                                              33
                                                                                                                         return;
    r();
                                                                                                                   Object v9 = v5.get("pdus"):
```

Spymaster Pro and ZooPark code comparison

The difference is that Spymaster Pro uses this variable for SMS message encryption, while ZooPark uses an own hardcoded AES key, so the "PASSWORD" variable left in the code has no purpose.



All the observed v3 samples are signed by one of the following three certificates:

Serial Number	Valid from	Signed malware MD5
0x1 (debug)	Jun 19 07:25:37 MSK 2016	7D7AD116E6A42D4E518378E2313E93 92
0x709decd2	Aug 14 12:52:59 MSK 2016	A7D00C8629079F944B61C4DD5C77C8 FB
		AC4402E04DE0949D7BEED975DB84E 594
0x60b364bc	Apr 14 10:44:04 MSK 2016	B714B092D2F28FCF78EF8D02B46DBF 9C


This version introduces a number of improvements compared to the previous self-developed versions:

- Call records (audio);
- Browser data bookmarks and history;
- Installed application details;
- Photos and pictures from memory card.

Version 4.0 (2017) - modern spyware

This malware variant represents a significant improvement on version 2.0, which seems to indicate that version 3.0 was some kind of fork.





Version 4 malicious code structure

Once again, all observed samples are signed by the same certificate, this time valid since 2017:

```
Serial Number: 0x25208471

Issuer: CN=t, OU=e, O=m, L=m, ST=f, C=e

Validity: from = Thu May 25 08:56:55 MSK 2017

to = Mon Oct 10 08:56:55 MSK 2044
```



All the samples represents backdoored legitimate applications with malicious code injection:

MD5	Package	ITW name
519018ecfc50c0cf6cd0c88cc41b2a 69	ltd.banehappy.drofirewall	FirewallFA.apk
5ad36f6dd060e52771a8e4a1dd90c 50c	free.vpn.proxy.unblock.android.easy.a pp	DVPNEasy.apk
b44b91b14f176fbf93d998141931a4 aa	com.del.tele.acc	DeleteTelegram.apk

Since this version has evolved from v2, its configuration is very similar to the previous variant:

	519018ecfc50c0cf6 cd0c88cc41b2a69	5ad36f6dd060e52771 a8e4a1dd90c50c	b44b91b14f176fbf93d 998141931a4aa
Baseurl	"http://www.rhubarb 3.com/"	"http://www.rhubarb3.c om/"	"http://www.rhubarb3.c om/"
FunctionCode	"none"	"none"	"none"
UserLocation	""	""	""
TypeFile	"(FirewallFA)"	"(VPNEasy)"	"(DeleteTelegram)"
KeyKey	"dafak"	"dafak"	"dafak"

Even if the Baseurl is the address of the C2 server, this is a legacy variable from version 2. Actually, the main C2 server address is determined like in version 3, by sending a request to an intermediate server. All the samples found contain two encrypted intermediate server addresses:



After decoding IMAGE ADDRESSES the real request would be:

```
STRDUMP c1a3:9c Lcom/testunit/android/G;->init
[http://dlgmail.com/google_logo.jpg, http://www.androidupdaters.com/google_logo.jpg]
```

Then the malware finds out which of the requested images contains a valid IP address for the main C2 server, like version 3.



google_logo.jpg

The main C2 server has an IP from the same subnet as version 3

The main entry point for this version is triggered by two specific events:

This receiver starts the main malicious service called GooglePlayService, which controls other components. After launch, it creates all the working directories, inits the database and checks if the current device is rooted by searching for the following su binaries and Superuser.apk:



```
v7 = new String[]{"/system/app/Superuser.apk", "/sbin/su", "/system/bin/su", "/system/xbin/su", "/data/local/xbin/su", "/data/local/xbin/su", "/system/sd/xbin/su", "/system/bin/failsafe/su", "/data/local/su", "/su/bin/su"};

v8 = Runtime.getRuntime().exec(new String[]{"/system/xbin/which", "su"});
```

It also registers two additional receivers:

```
GooglePlayService.networkReceiver = new NetworkReceiver();
IntentFilter v3 = new IntentFilter();
v3.addAction("android.net.conn.CONNECTIVITY_CHANGE");
this.registerReceiver(GooglePlayService.networkReceiver, v3);
L.og(0, "NETWORK RECEIVER SET");
GooglePlayService.screenStateReceiver = new ScreenStateReceiver();
IntentFilter v4 = new IntentFilter();
v4.addAction("android.intent.action.SCREEN_ON");
v4.addAction("android.intent.action.SCREEN_OFF");
this.registerReceiver(GooglePlayService.screenStateReceiver, v4);
L.og(0, "SCREEN_STATE_RECEIVER_SET");
```

They are triggered after the device connection changes or the screen turns on/off. In the first case it starts uploading the stolen data to the C2; in the second it processes preloaded C2 server commands.

This version has a huge internal configuration containing dozens of parameters that regulate the malicious activities. This configuration can be updated from the C2 server.

Part of the stolen information is stored in an internal SQL database, called testunitdb. Actually, this version is able to steal additional information compared to version 3:

- Browser data: search history;
- · Clipboard data;
- Keylogs;

The keylogger implementation based on the AccessibilityService is something we have already seen in other spyware families. Basically, it listens for specific events such as changing the text of any EditText element on the screen (type = 16), opening a PopupWindow, Menu, Dialog, etc. (for instance, windows that may contain EditText fields (type = 32)). When the second event is found, the malware initializes the keylogger instance, logging typed text and the related contextual application name.



This means the Keylogger is able to log any typed credentials for any application with system forms.

- Arbitrary files/folders;
- Capturing photos/videos/audio;
- Capturing screenshots/screen records:
- External applications data default list: Telegram, WhatsApp, IMO, Chrome (can be extended in the configuration).

```
((List) v5).add("/app chrome/Default/Login Data");
((List) v5).add("/app chrome/Default/History");
((List) v5).add("/app chrome/Default/databases");
((List) v5).add("/r/app chrome/Default/Login Data");
((List) v5).add("/r/app chrome/Default/History");
((List) v5).add("/r/app chrome/Default/databases");
((Map) v7).put "com.android.chrome"
\nabla 5 = \text{new ArrayList();}
((List) v5).add("/f/cache4.db");
((List) v5).add("/files/cache4.db");
((Map) v7).put ("org.telegram.messenger".
v5 = new ArrayList();
((List) v5).add("/db/msgstore.db");
((List) v5).add("/databases/msgstore.db");
((Map) v7).put ("com.whatsapp"
v5 = new ArrayList();
((List) v5).add("/db/imofriends.db");
((List) v5).add("/databases/imofriends.db");
((Map) v7).put("com.imo.android.imoim"
```

External apps attacked by ZooPark malware

This version also implements some backdoor functionality:

- Shell command execution (with or without root);
- Silently sending SMSs;
- Making calls.

Communications with C2 server

After the malware obtains the main C2 address, it connects to the C2 server on port 6666. All the transmitted data is encrypted with RSA, with its Java public key file located in \assets\puki.

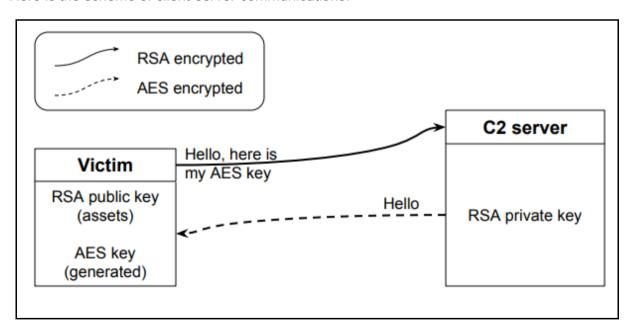
It also generates an AES key and sends it to the C2 server for additional responses. Interestingly, the developers used the "secure random" fix for key generation:



```
public static SK generateKey() throws GeneralSecurityException {
   AES.fixPrng()
   KeyGenerator v3 = KeyGenerator.getInstance("AES");
   v3.init(128);
   return new SK(v3.generateKey(), new SecretKeySpec(AES.randomBytes(32), "HmacSHA256"));
                        private static void fixPrng() {
                            if(!AES.prngFixed.get()) {
                                Class v1 = PrngFixes.class;
                                 monitor enter (v1);
                                   if(!AES.prngFixed.get()) {
                                      PrngFixes.apply();
                                       AES.prngFixed.set(true);
                 public static void apply() {
                      PrngFixes.applyOpenSSLFix();
                      PrngFixes.installLinuxPRNGSecureRandom();
                 private static void applyOpenSSLFix() throws
                      int v8 = 1024;
                      if (Build$VERSION.SDK INT >= 16 && Build$V.
```

This shows the developers' concerns about cryptography. Since this attack is very targeted, we can assume the developers paid special attention to work on outdated devices that are vulnerable to this "insecure random" attack.

Here is the scheme of client-server communications:



Interestingly, the malware decrypts and saves commands received from its C2 server in files within its own directory to process them later:



As mentioned in this code snippet, the malware operates with "Pac" serializable objects that are used as tasks from the server to execute (when the "type" value is even) and as report containers for C2 submission (when the "type" value is odd). The "Pac" report with the completed task has a "type" value +1 compared to the related task. All reports are saved in the "TO_GO" directory.

Here is the full list of possible tasks from the C2 server:

Pac type	Description
2	Update malware with specified config.
4	Execute shell command with runtime.
6	Zip specified file/folder and save it in the "TO_GO" directory.
8	Write task content in temporary zip file, extract everything from it and delete it.
10	Copy specified file/folder to specified directory.
12	Move specified file/folder to specified directory.
14	Rename specified file/folder.
16	Delete specified file/folder.
18	Make specified directory.
20	Silently send SMS to specified number with specified content.
22	Make a call to specific number.
24	Create a file system tree of the specified path and save it in the "TO_GO" directory.
26	Update intermediate C2 server list (servers with images).

The malware also starts a shell server that can execute commands without root privileges on the victim device:



```
this.serverSocket = new ServerSocket(0);
G.SHELL_SERVER_PORT = Integer.valueOf(this.serverSocket.getLocalPort());
this.socket = this.serverSocket.accept();
this.socket.setSoTimeout(60000);
this.shell = G.ROOT ? Runtime.getRuntime().exec("su") : Runtime.getRuntime().exec("sh");
this.shOut = new DataOutputStream(this.shell.getOutputStream());
this.shIn = new BufferedReader(new InputStreamReader(this.shell.getInputStream()));
this.oos = new ObjectOutputStream(this.socket.getOutputStream());
this.ois = new ObjectInputStream(this.socket.getInputStream());
this.oos.writeObject(AES.encrypt("HELLO SERVER", G.SKs));
this.oos.flush();
```

The SHELL_SERVER_PORT value will be submitted to the C2 server, so the attackers will be able to connect.



Infrastructure

We have detected the following infrastructure used in this campaign:

Server	Malware version	Activity period	Description
entekhab10[.]xp3[.]biz	V.1	2015-2016	Intermediate server
rhubarb2[.]com	V.1, V.2 (?)	2015-2016	C2 server/intermediate server
rhubarb3[.]com	V.2, V.4	2016-present	C2 server
androidupdaters[.]com	V.3, V.4	2016-present	Intermediate server (image)
dlgmail[.]com	V.4	2016-2017	Intermediate server (image)
5.61.27[.]154	V.4	present	C2 server
5.61.27[.]157	V.3	present	C2 server

The following table summarizes the most interesting data from their Whois records:

	androidupdaters[.]c om	dlgmail[.]com	rhubarb2[.]com	rhubarb3[.]com
Email:	asgharkhof@gmail. com	silent.city2020@mail. com	pilton86@yahoo.c om	PrivacyProtect
City, Street	Tehran, saadat abaad, darya blvd	Tehran, valiasr balatar az vanak k sharifi p5 v15	Sanandaj, Baharan	PrivacyProtect
Name	parspack 62555	mohammad hosein asna ashar	Mohsen Malekian	PrivacyProtect
Postal Code	9865214523	1663976888	6614478527	PrivacyProtect
Phone	+98.2188561212	+98.2188888299	+98.9303938251	PrivacyProtect
IP	178.162.214.146	46.4.41.195	109.200.28.162	5.144.130.33 46.4.74.56



rhubarb2[.]com

This server was used as C2 server for versions 1 and 2. Whois record:

Registrant Name: محسن ملكيان //Mohsen Malekian

Registrant Organization:

Registrant Street: بهاران //Baharan

Registrant City: سنندج //Sanandaj (capital of Kurdistan Province in Iran)

Registrant State/Province:

Registrant Postal Code: 6614478527

Registrant Country: IR

Registrant Phone: +98.9303938251

Registrant Email: pilton86@yahoo.com

rhubarb3[.]com

This server seems to mirror rhubarb2[.]com, including paths:

/telg/sv/sv[.]php
/telg/index[.]php
/get/index[.]php


Attackers relocated this C2 domain from 5.144.130.33 (located in Iran) to 46.4.74.56 in July 2017:

2013-05-31	Not Resolvable	72.21.92.29	-none-
2016-08-10	New	-none-	5.144.130.33
2017-07-12	Change	5.144.130.33	46.4.74.56

Rhubarb3.com IP history



Folders in the open listing directory "/get/main/" were deployed in August 2016, when the domain was registered.



Index of /get/main/bootstrap/

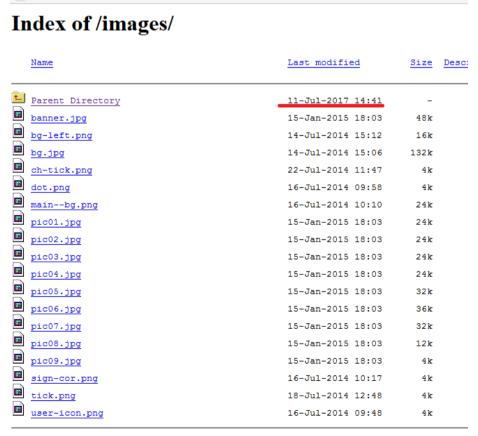


Proudly Served by LiteSpeed Web Server at www.rhubarb3.com Port 80

The timestamp of the Parent Directory for "/images" (Templated.co web interface) coincides with domain relocation:

E C

Q Поиск

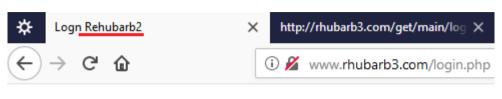


Proudly Served by LiteSpeed Web Server at rhubarb3.com Port 80



i rhubarb3.com/images/

An inactive web interface login page at hxxp://www.rhubarb3[.]com/login[.]php points to the attackers previous C2 server rhubarb2[.]com:



Register To Rehubarb

The server's response error discloses environment paths:

Warning: Cannot modify header information - headers already sent by (output started at /home3/rhubarbc/public_html/get/main/index.php:1) in
/home3/rhubarbc/public_html/get/main/index.php on line 6
> /b></br/>

5.61.27[.]157

This is the c2 server for malware version 3. As already mentioned, this version is based on the commercial product Spymaster Pro, so the server side is similar.



The gate that handled requests from infected devices named "/spyMobile/" is exactly the same gate used by the commercial spyware product.

Even some commented HTML seems to come originally from Spymaster Pro:



Apparently 'Apasecman - Android KeyLogger' was the original name given to this project by the attackers.

5.61.27[.]154

This is C2 server used in the last known version of this malware. The server-side timestamps are also recent:

(←) → C' (1)	(5.61.27.154/icons/
ight.png	2007-09-11 00:11	254
screw1.gif	2004-11-20 13:16	258
screw1.png	2007-09-11 00:11	328
screw2.gif	2004-11-20 13:16	263
screw2.png	2007-09-11 00:11	333
script.gif	2004-11-20 13:16	242
script.png	2007-09-11 00:11	290
small/	2017-09-04 10:21	-
sound1.gif	2004-11-20 13:16	248
sound1.png	2007-08-28 05:53	331
sound2.gif	2004-11-20 13:16	221



Distribution

We have observed two main distribution vectors – telegram channels and watering holes.

Telegram channels

Several samples (version 1.0 in this specific case) mimicked a voting application for the Iranian Kurdistan province:



Inside the code we found a reference to the Telegram channel:

String v3 = String.valueOf(String.valueOf(ابا سلام) + " استان | بالاین استان الاین استان الامین استان الامین دریافت نرم افزار انتخابات آنلاین در کانال زیر |n'|

+ "http://telegram.me/entekhab_10\n";

Translation:

Hi

The link to download the election software online in Kurdistan province with online statistics at the following channel http://telegram.me/entekhab_10





انتخاب دهم

38 members

نظر سنجی در خصوص کاندیداهای استان کردستان به همراه نرم افزار موبایلی رای گیری @Entekhab_10_Admin :ارتباط با ادمین

VIEW CHANNEL

https://telegram.me/entekhab_10

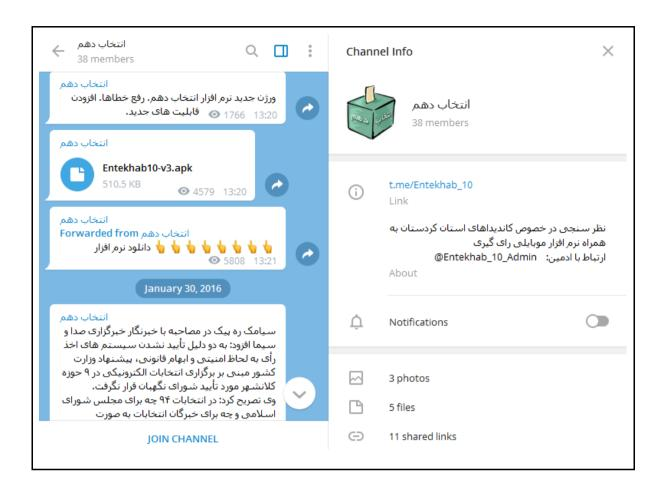
Polls for candidates in Kurdistan province with mobile voting software

Contact Admin: @Entekhab_10_Admin

This channel was created on November 11, 2015 with the latest activity dated April 5, 2016.

It shows election information among version 1.0 malware samples:





Watering holes

We collected evidence that attackers deployed at least two watering holes to distribute their malware; in these cases version 3 of the malware was used.

alnaharegypt[.]com

Al-Nahar is one of the most popular Egyptian news sites, rated 19th in Egypt by popularity according to Alexa.

Below is a page from the site with news about the dollar exchange rate on the black market (hxxp://www.alnaharegypt.com/t~467369):





Page infected with malicious iframe



The page had an iframe pointing to a malicious APK:

```
<iframe height="1" src="http://showroommontorgueil.com//modules/</p>
 homepageadvertise2/slides/alnaharegypt.news v2.0.apk" width="1">
   ▼#document
      <!DOCTYPE html PUBLIC "-//IETF//DTD HTML 2.0//EN">
    ▼<html>
      ▼#shadow-root (open)
        ▼ <shadow>
           </shadow>
         <style></style>
        <head>
         <title>404 Not Found</title>
        </head>
      ▼ <body>
         <h1>Not Found</h1>
        ▶ ...
       </body>
      </html>
 <div>...</div>
```

hxxp://showroommontorgueil[.]com/modules/homepageadvertise2/slides/alnaharegypt.news_v2.0[.]apk

It would start downloading the malicious APK in Android without any notification, though a modern browser such as Chrome will notify the user before starting the download. The malicious APK name (alnaharegypt.news_v2.0.apk) mimics the waterholed site.

We took a closer look at the site hosting the malicious APK file - showroommontorgueil[.]com. It was the site of a French fashion brand:



Showroommontorgueil.com state on 2016-01-16



Despite the fact the site is currently unavailable, based on the watering hole URL we can tell that it was a <u>PrestaShop web application</u>. And if we look for serious security vulnerabilities there is an important one related to <u>file uploading</u>. It allows a remote attacker to upload an arbitrary file by abusing PrestaShop modules, and as a result take control of the victim's server.

Moreover, there is a list of URLs on Pastebin that look like vulnerable or already pawned PrestaShop sites, and it contains showroommontorgueil.com:

```
143. http://pictureretouch.com.au///modules/Xmw.php?up=hous
144. http://polseracatalana.cat///modules/Xmw.php?up=hous
145. http://chezbelette.com///modules/Xmw.php?up=hous
146. http://showroommontorgueil.com///modules/Xmw.php?up=hous
147. http://lagolondrinaeyewear.com///modules/Xmw.php?up=hous
148. http://magtechprints.pl///modules/Xmw.php?up=hous
149. http://lustbird.co.uk///modules/Xmw.php?up=hous
```

https://pastebin.com/KuFxy6w5 - list of probably uploaded php reverse shell scripts

And the last point is the cached deface state of showroommontorgueil.com hacked by Indonesian Code Party:

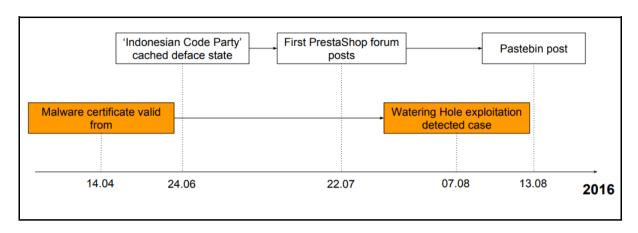


http://www.zone-h[.]org/mirror/id/26443808?zh=2



It looks like the main interest of this hacking group is defacing vulnerable websites and they are probably unrelated to the campaign actors.

All this suggests that showroommontorgueil.com was hacked and probably by multiple attackers.



Ordered events related to the watering hole deployment on alnaharegypt[.]com

alhayatnews[.]com

This news site is <u>one of the leading daily pan-Arab newspapers</u>, popular in Lebanon and Jordan.

According to our telemetry, the malware was served on 2016-09-12 from:

hxxp://www.alhayatnews[.]com/ArabicRSS[.]apk

annahar[.]com

An-Nahar is a leading Arabic daily newspaper published in Lebanon. We found some traces suggesting that maybe there was a watering hole on their site, though we can't confirm this. In particular, one of the samples (ac4402e04de0949d7beed975db84e594) mimics the An-Nahar official mobile application, which makes us believe the malware was probably distributed in a similar way through the legitimate site.





https://play.google.com/store/apps/details?id=com.ann.newspaper

Legitimate app that malware mimics



Victims

Some of the analyzed samples provide clues about the intended targets for this campaign.

For instance, the sample CB67ABD070AE188390FC040CBE60E677 mimics a voting application for the <u>independence referendum in Kurdistan</u>:



Clicking it will show an image used by Kurdish referendum supporters and offer different voting options:



Other possible high-profile targets include the United Nations Relief and Works Agency for Palestine Refugees in the Near East (UNRWA) in Amman, Jordan.



Conclusions

From the technical point of view, the evolution of ZooPark has shown notable progress: from the very basic first and second versions, the commercial spyware fork in its third version and then to the complex spyware that is version 4. This last step is especially interesting, showing a big leap from straightforward code functionality to highly sophisticated malware.

This suggests the latest version may have been bought from vendors of specialist surveillance tools. That wouldn't be surprising, as the market for these espionage tools is growing, becoming popular among governments, with several known cases in the Middle East. Also, choosing mobile platforms for espionage campaigns is just a natural evolutionary step. At this point, we cannot confirm attribution to any known actor.

If you would like to learn more about our intelligence reports or request more information on a specific report, contact us at: intelligence reports or request more information on a specific report, contact us at: intelligence reports or request more information on



Appendix - Indicators of compromise

Malware samples

MD5	Filename
Version 1.0	
232BD3DDE6914DB0A3DBFC21ED178887	Entekhab10 V1.apk
5EFDDD7F0FC2125E78A2CA18B68464EC	Entekhab10-v3.apk
EC5A6F0E743F4B858ABA9DE96A33FB0C	TelegramGroups.apk
Version 2.0	
6A388EDBCE88BB0331AE875CEEB2F319	AllInOne.apk
E2F62B5ACF3795A62E9D54E1301C4E7B	<unknown></unknown>
CB67ABD070AE188390FC040CBE60E677	Referendum Kurdistan.apk
699A7EEDD244F402303BCFFDEE1F0ED1	<unknown></unknown>
Version 3.0	
7D7AD116E6A42D4E518378E2313E9392	Sexy_wallpaper.apk
A7D00C8629079F944B61C4DD5C77C8FB	ArabicRSS.apk
AC4402E04DE0949D7BEED975DB84E594	com.ann.newspaper.apk
B714B092D2F28FCF78EF8D02B46DBF9C	Alnaharegypt.news_v2.0.apk familyinnovation_app.apk
Version 4.0	
519018ECFC50C0CF6CD0C88CC41B2A69	FirewallFA.apk
5AD36F6DD060E52771A8E4A1DD90C50C	DVPNEasy.apk
B44B91B14F176FBF93D998141931A4AA	DeleteTelegram.apk



C2 servers

entekhab10[.]xp3[.]biz

androidupdaters[.]com

dlgmail[.]com

rhubarb2[.]com

rhubarb3[.]com

5.61.27[.]154

5.61.27[.]157

Watering holes

hxxp://www.alnaharegypt[.]com/t~467369 -> hxxp://showroommontorgueil[.]com/modules/homepageadvertise2/slides/alnaharegypt.news _v2.0[.]apk

hxxp://www.alhayatnews[.]com/ArabicRSS[.]apk

